SPOTLIGHT ON THE BUDGET 2020 (Social Services)

Presented by the Permanent Secretary Ministry of Social Development and Family Services



SHORT-TERM GOALS

1-5 Years; 2016-2020

1 Our society will be grounded in the principles of social justice **2** Social Services Delivery will be improved to better serve the needs of vulnerable groups **3** Citizens will have access to adequate and affordable housing

4 The healthcare system will be sustainable and modern and deliver higher standards of healthcare

7 Trinidad and Tobago will have a modern, relevant and accessible education and training system **5** Citizens will be empowered to lead healthy lifestyles 6 The family will be protected and supported

SUSTAINABLE DEVELOPMENT GOALS 2015-2030



SHORT-TERM GOALS 1-5 Years; 2016-2020 **1** Our governance approach will be based on principles of participation and inclusion

2 The public service will have modern, effective and efficient public management systems **3** Public service delivery will be customer focused

4 Trinidad and Tobago will have modern, legal, regulatory and law enforcement systems

SUSTAINABLE DEVELOPMENT GOALS 2015-2030



Fiscal 2020 Allocations Key Social Sector Ministries

- Education and Training \$7.548 billion
- Health \$6.084 billion
- Housing \$1.00
- Social Development
- Community Development
- Sport and Youth Affairs

\$6.084 billion \$1.007 billion

- \$4.969 billion
- \$496.5 million
- \$392.1 million

Fiscal 2020 Social Sector Allocations

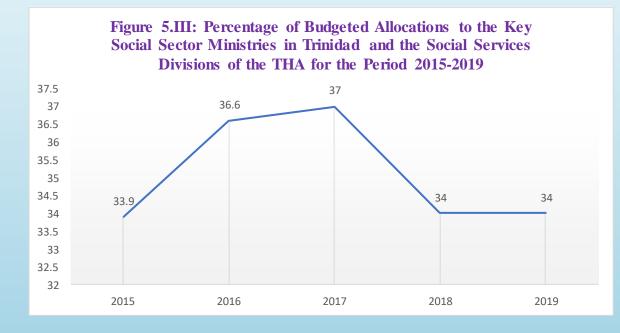
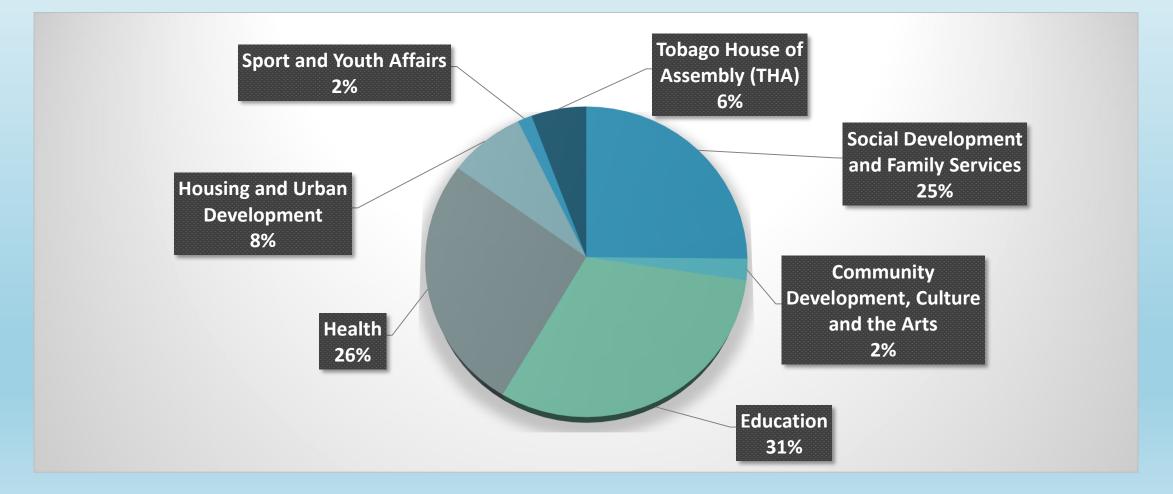


Table 5.III: Budgeted Allocations for Social Infrastructure and Programming for FiscalPeriod 2015–2019

| Year | Social Infrastructure* TT\$ | Social Programming TT\$ | Total TT\$ |
|------|-----------------------------------|----------------------------|----------------|
| 2015 | 3,585,377,000 | 8,997,769,044 | 12,583,146,044 |
| 2016 | 2,369,145,000 | 9,891,660,141 | 12,260,805,141 |
| 2017 | 2,250,180,000 | 8,660,937,562 | 10,911,117,562 |
| 2018 | 2,008,378,000 | 8,117,055,000 | 10,125,433,000 |
| 2019 | 2,008,378,000 | 8,735,315,057 | 10,743,693,057 |

Overview of the Social Sector 2015-2019

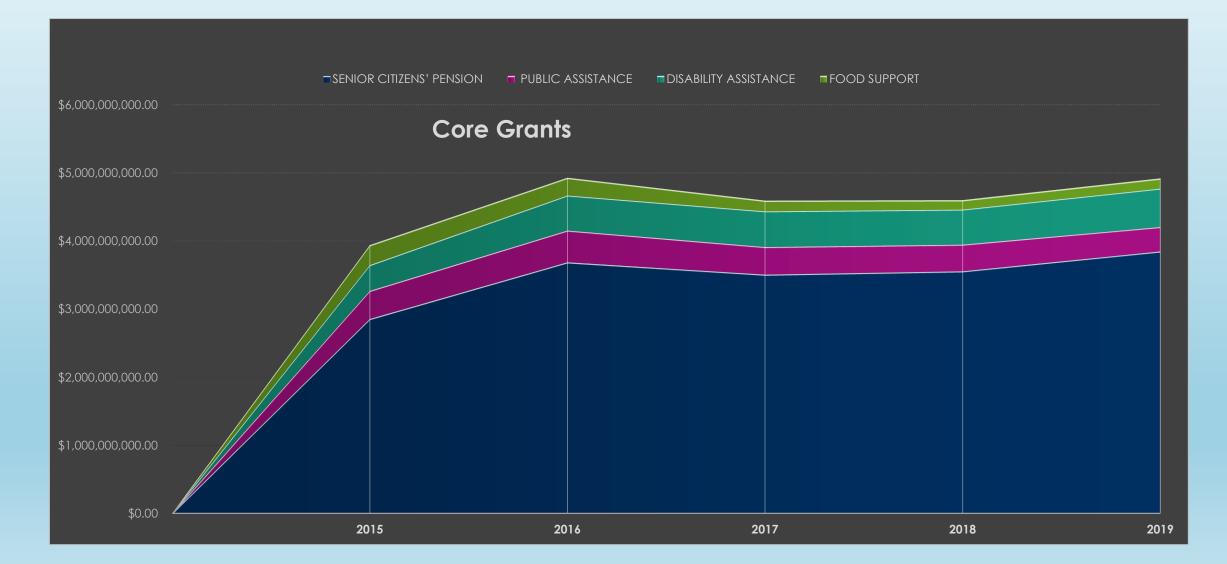
Budget Allocations for Key Social Sector Ministries and Social Sector Divisions of the THA for Fiscal 2019



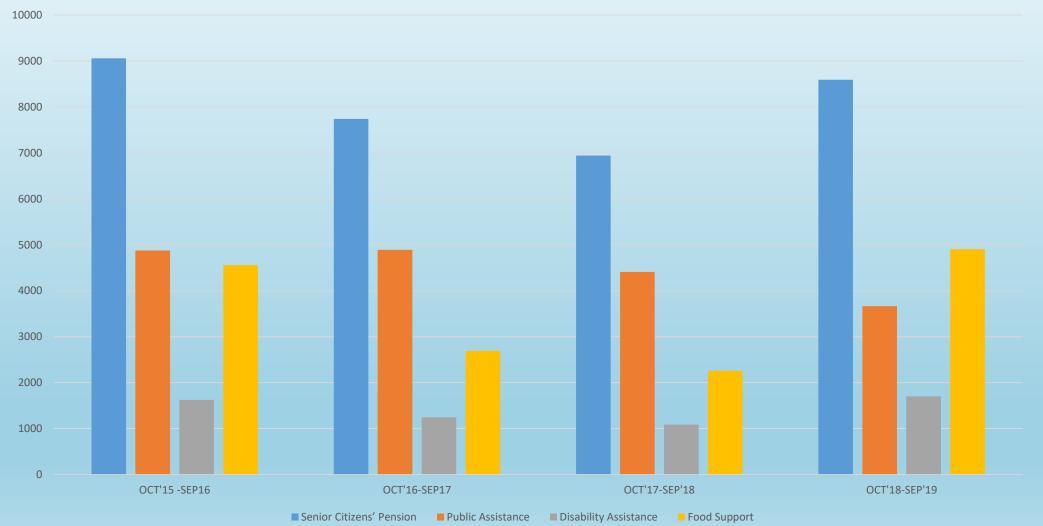
Actual Expenditure for Selected Programmes for the years 2014-2018 and Revised estimates of Expenditure for 2019

| PROGRAMME | Actual Expenditure 2014 | Actual Expenditure 2015 | Actual Expenditure 2016 | Actual Expenditure 2017 | Actual Expenditure 2018 | Revised Estimates of Expenditure for 2019 |
|--|----------------------------|----------------------------|----------------------------|----------------------------|----------------------------|---|
| Community-based Environment Protection & Enhancement Programme (CEPEP) | 532,557,459 | 606,200,000 | 531,587,765 | 450,000,000 | 447,997,789 | 369,613,280 |
| Disability Assistance Grant (DAG) | 371,682,763 | 379,506,550 | 516,847,841 | 523,754,942 | 513,471,887 | 566,190,000 |
| Government Assistance for Tertiary Expenses (GATE) | 635,678,144 | 712,000,000 | 650,000,000 | 504,940,251 | 434,300,000 | 435,000,000 |
| National Schools Dietary Services Limited (Trinidad) (formerly School Nutrition Programme) | 258,660,000 | 250,000,000 | 235,500,000 | 200,000,000 | 203,301,570 | 224,200,000 |
| On the Job Training (OJT) Programme | 307,025,030 | 308,000,000 | 347,820,000 | 228,083,000 | 175,895,662 | 243,984,726 |
| Public Assistance Grant (PAG) | 288,743,006 | 409,500,000 | 463,991,114 | 404,253,153 | 391,385,916 | 361,500,000 |
| Senior Citizens' Pension (SCP) | 2,434,803,838 | 2,861,470,500 | 3,688,326,325 | 3,506,374,482 | 3,553,245,345 | 3,853,000,000 |
| Food Support Programme (formerly Targeted Conditional Cash Transfer Programme) | 270,486,521 | 294,000,000 | 260,000,000 | 158,103,630 | 139,930,450 | 153,125,200 |
| Unemployment Relief Programme (URP) | 572,518,625 | 717,500,000 | 349,840,805 | 299,901,474 | 272,154,782 | 289,216,000 |
| TOTAL | 5,672,155,386 | 6,538,177,050 | 7,043,913,850 | 6,275,410,932 | 6,131,683,401 | 6,495,829,206 |

EXPENDITURE ON GRANTS



NEW BENEFICIARIES



| Service | Number of Persons Impacted in 2019 | Expenditure | New Persons added in 2019 | September 2019 Active clients | Service | Number of Persons Impacted in 2019 | Expenditure |
|-----------------------------------|---|---------------------|------------------------------|-------------------------------------|-----------------------------------|---|---------------------|
| Public Assistance Grant | 25,502 | \$356,877,829 | 3663 | 18,699 | Public Assistance Grant | 25,502 | \$356,877,829 |
| Senior Citizens' Pension | 103,457 | \$3, 847,283,901 | 8590 | 99,322 | Senior Citizens' Pension | 103,457 | \$3, 847,283,901 |
| Disability Assistance Grant | 24,720 | \$565,712,682 | 1703 | 23,309 | Disability Assistance Grant | 24,720 | \$565,712,682 |
| Food Support | 29,166 | \$150,749,120 | 4904 | 22,395 | Food Support | 29,166 | \$150,749,120 |
| General Assistance Grant | 1,330 | \$5,228,970 | | | General Assistance Grant | 1,330 | \$5,228,970 |
| Disaster Relief | 10,679 | \$138,429,500 | | | Disaster Relief | 10,679 | \$138,429,500 |
| Total | 194,854 | \$5,064,282,002 | | | Total | 194,854 | \$5,064,282,002 |

Grants Performance in Fiscal 2019

- Housing Construction Programme for small and medium sized contractors at a fixed price of approximately \$500,000.
- Housing Loan Initiative providing low interest loans up to \$300,000.
- Day Care Centres to cater for children under three years old
- Shelters for homeless females to be established by the HDC with support from the business community
- Establishment of the Cure Violence Programme with pilots in sixteen (16) communities in East Port-of-Spain targetting those highest at risk of being perpetrators and victims of violent crimes.

Fiscal 2020 Snapshot (New Initiatives)

- Removal of the life certificate process for senior citizens
- Increase in the OJT Programme stipends by 10% and increase in the intake for the Programme to 8000 trainees
- Increase in the minimum wage from \$15. to \$17.50
- Increase in the wages of CEPEP and URP workers by 15%
- Eligibility of daily-paid workers for the minimum public service pension of \$3500

Fiscal 2020 Snapshot (New Initiatives)

- A National Social Mitigation Plan
- Review of the Standard Means Test
- Recertification of Food Support clients
- Social Welfare Diagnostic Assessment and Service Improvement Project

Goal 2: Social Services Delivery will be improved to better serve the needs of vulnerable persons

MSDFS Initiatives during fiscal 2019 – Vision 2030 Thematic Areas

- Strengthening social protection for older persons
 Senior Citizens Pension
- Integration Measures for Persons With Disabilities – DAG for Children; National Policy for Persons with Disabilities, NEC
- Interventions for the socially displaced
- Support to the family



MSDFS Initiatives during fiscal 2019 – Vision 2030 Thematic Areas

- Expansion of the GAPP Programme
- Innovative interventions for the socially displaced
- Community Therapeutic Services
- Values, Attitudes and Behaviours Campaign
- Removal of the Life Certificate
- NSMP: Establishment of two pilot Health and Wellness Centres
- Enhancement and Extensive implementation of the STEP-UP Development Model for Social Programmes
- Development of a National Resilience Framework
- Finalization of the National Family, Parenting and Social Housing Policies

MSDFS Plans for fiscal 2020

- Hosting of a Caribbean Youth Science Forum
- Establishment of a Technical and Vocational Education and Training Research Council
- Establishment of the Trinidad and Tobago National Apprenticeship System
- Expansion of the Housing and Village Improvement Programme
- Conduct of the Survey of Living Conditions
- Rationalisation of social programming
- Additional shelter facilities for women and children

Other Ministries' Plans for fiscal 2020

The End – Thank you!!!